



## Class 1b




Soapstone | LU2417 | LRV 55



Skyfall | LU2415 | LRV 20



Ammonite | LU2416 | LRV 55




Highway | LU2403 | LRV 17






Hazy Twist | LU2409 | LRV 38



Clay Bed | LU2402 | LRV 27



Midnight Twist | LU2411 | LRV 12

# DSDC product accreditation Altro Illustra<sup>™</sup>

Gentle Twist | LU2410 | LRV 25

### **DSDC** product accreditation rating key

#### class 1b

Natural patterns such as timber and stone may be used in most areas due to their familiarity but with a degree of caution.

Bear in mind minimum contrast of 30 units LRV (Light Reflectance Value) between the critical surfaces mentioned above.

The DSDC ratings shown are for guidance, other colours within this range are available for use, please contact us for any queries.





